
## HOWTODEEP CLEANYOUR DIFFUSERS!

A STEP-BY-STEP GUIDE ON HOW TO DEEP CLEAN YOUR DIFFUSERS FOR BEST RESULTS!







TURN OFF YOUR
DIFFUSER AND
UNPLUG FROM
SOCKETS.

FILL THE WATER
RESERVOIR HALFWAY
TO THE LINE WITH
CLEAN WATER.









ADD 10 DROPS ADD 10 DROPS OF PURE WHITE VINEGAR TO THE WATER RESERVOIR.

TURN THE DIFFUSER ON,
AND LET IT RUN FOR 3-5
MINUTES, BEFORE
DRAINING THE WATER
RESERVOIR COMPLETELY.

DIP A COTTON SWAB IN WHITE VINEGAR AND WIPE DOWN THE EDGES OF THE WATER RESERVOIR AS WELL AS THE ULTRASONIC MIST CHIP.

RINSE THE WATER RESERVOIR WITH CLEAN WATER.

WIPE THE RESERVOIR WITH A DRY CLOTH AND LET AIR DRY BEFORE USING IT AGAIN.

